

Jointly produced by:

WFP-World Food Programme, Nepal
MoAD-Department of Agriculture, Agribusiness Promotion and
Marketing Development Directorate (ABPMDD)
FNCCI/AEC-Federation of Nepalese Chamber of Commerce
and Industries/Agro Enterprise Centre
CIPF-Consumer's Interest Protection Forum







HIGHLIGHTS

- Retail prices of food commodities monitored in various markets across the country showed an upward trend in July 2013 due to the lean season and the interruption in supplies from frequent disruption of regional highways linking to the Hills and Mountains as a result of monsoon rains.
- As per the latest report released by the Nepal Rastra Bank, the national inflation rate in July 2013 remained at 7.8 percent, while the price index of the cereal grains sub-group was 11.8 percent relative to 4.3 percent over the same period last year.

NATIONAL MARKET DEVELOPMENT

Price

In the markets regularly monitored across the country, most food prices showed an upward trend when compared to April 2013, with the exceptions of edible oils and wheat flour. Food prices were also higher than for the same period last year. The prices of coarse rice and wheat flour increased by 1.2 and 2.8 percent respectively over the past month. Likewise, the prices of black gram and broken lentils increased by 2.1 and 1.1 percent respectively, while the price of edible oils such as soybean oil and mustard oil went up by less than one percent. At the same time, the price of red potato reduced by 1.8 percent, mainly due to the arrival of summer potato in the Hill and Mountain markets.

Price developments in the regional markets showed slightly different trends than the national average, with an increase in the price of coarse rice in the Hill and Mountain markets with road access, and a slightly declining trend in the Terai markets and the major consumer markets of Kathmandu and Pokhara. Prices of wheat flour and broken lentils showed an upward trend in all regional markets.

Most wholesale prices regularly monitored by FNCCI/AEC in the five large markets of Birtamod, Kathmandu, Butwal, Surkhet, and Dhangadhi remained reasonably stable over the past month. In the Kalimati Fruits and Vegetables Market, wholesale prices of fresh vegetables had some seasonal fluctuations; the prices of cauliflower, cabbage, dry onions, and tomato sharply increased, while that of okra, chayote, French bean and arum dropped due to increasing production.

As per the latest macroeconomic situation report released by Nepal Rastra Bank, the year-on-year CPI inflation remained at 7.8 percent in July 2013, as compared to 11.5 percent over the same period last year. The price index of the food and beverage group increased by 8.4 percent, while the price index of the cereal grains sub-group remained high at 11.8 percent, compared to a smaller increase of 4.3 percent over the same period last year. This will negatively impact the food security of the poor and vulnerable.

Supply

The regional highways leading to the Hills and Mountains (e.g., Rapti, Mahakali, Karnali, Pushpalal, Koshi, Katari-Okhaldhunga, and Pasang Lhamu) were partially disrupted by landslides caused by heavy monsoon rains; this resulted in an increase in transport rates and time for the delivery of food commodities. Thus, the food stocks are depleting in some markets, especially in the Far and Mid-Western Hills and Mountains, leading to partial shortages of food.

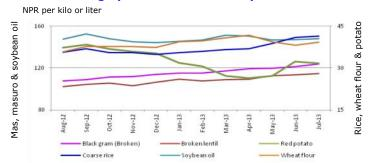
Outlook

Food prices are likely to increase or remain high until the next harvest, which is expected to commence by the end of September/beginning of October. The recent rise in the price of petrol by Rs. 2 per liter and diesel by Rs. 1 per liter may contribute to a rise in transportation costs, which could in its turn cause an increase in food prices. The recent outbreak of bird flu around the Kathmandu valley will likely contribute to a rise in the prices of items substituting for chickens, as well as partially vegetables.

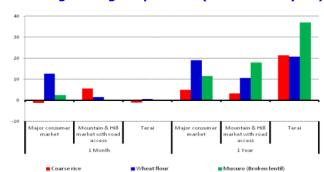
Despite damage to some paddy fields in the Terai by floods, the continuous monsoon rain has helped in the planting of paddy. Hence, the paddy production outlook is good.

Largest Changes in commodities prices										
Commodity	Price Rs/kg or liter	% change 1 month	Observation							
Petrol and diesel.	various	>1	Appreciation of US Dollar against Nepalese Rupee.							
Dry onion, tomato, cauliflower and cabbage.	various	>20.0	Decrease in supply as they are out of season crops.							

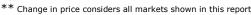
Average price over 12 month period*



Percentage change in prices** (1 month & 1 year)



^{*} Prices are from markets listed on the back of this report, not including 'Hill & Mountain No Road' markets.





[†] Prices relate to the Nepali month of Ashad 2070.

Market	Commodity	Cur- rent price (NRS	Change in price (%)*			Average change over		Market	Commodity	Current price (NRS	Change in price (%)*			Ave	erage chan over		
		per Kg/Lt.)	1 m	3 m	1 yr	1m	3m	1yr	×		per Kg/ Lt.)	1 m	3 m	1 yr	1m	3m	1)
Majo	or consumer i	markets								Coarse rice	35.0	0.0	25.0	25.0	•	A	
	Coarse rice	38.0	-2.6	5.6	2.7	•	>	•		Wheat flour	35.0	0.0	0.0	9.4	•	•	
Kathmandu	Wheat flour	38.0	15.2	5.6	8.6	A	•	•	Š	Soybean oil	130.0	-7.1	-7.1	-7.1	•	•	
	Soybean oil	140.0	5.3	-2.1	-2.1	•			Bhairahawa	Chicken	260.0	0.0	-7.1	-7.1	•	•	
	Chicken	255.0	-15.0	-15.0	4.1	-	•		Shair	Mustard oil	160.0	6.7	-5.9	-11.1	A	•	
	Mustard oil	165.0	-2.9	-1.2	-6.8				ш	Mas (black gram)	125.0	0.0	0.0	53.1	•	•	
	Mas (black									Musuro	100.0	0.0	-9.1	33.3	•	•	
	gram)	125.0	9.6	10.6	13.6	A	A	•		Potato	25.0	0.0	25.0	-16.7	•	A	
	Musuro	105.0	-4.5	1.9	1.9	•	•	•	Hill a	and mountain m	narkets with	n road acc	cess				
	Potato	25.0	-13.8	-7.4	-28.6	▼	>	▼		Coarse rice	37.0	2.8	12.1	19.4	>	A	
	Coarse rice	45.0	0.0	7.1	7.1	•	>	•		Wheat flour	35.0	0.0	-16.7	0.0	>	•	
	Wheat flour	44.0	10.0	4.8	29.4	A	•	A	kuta	Soybean oil	150.0 280.0	0.0 0.0	0.0 0.0	3.4 0.0			
	Soybean oil	145.0	-3.3	-3.3	-7.1	•	>	•	Dhankuta	Chicken Mas (black							
	Chicken	310.0	6.9	-11.4	3.3	A	▼	•	Ω	gram)	120.0	0.0	0.0	0.0			
Pokhara	Mustard oil	180.0	0.0	0.0	8.4	•	•	•		Musuro	110.0	0.0	-4.3	0.0			
	Mas (black gram)	140.0	9.4	9.4	21.7	A	•	A		Potato	30.0	0.0	0.0	-14.3			
	Musuro	115.0	9.5	-10.2	21.1	_	V	_ _		Coarse rice	60.0	20.0	71.4	114.3	A	A	
	Potato	35.0	16.7	9.4	-16.7	A	•	▼		Wheat flour	40.0	0.0	-11.1	42.9		•	
≀egi	ional Terai ma	arkets							Rolpa	Soybean oil	155.0	0.0	-11.4	29.2		•	
	Coarse rice	32.0	-5.9	-8.6	4.3	V	>	•	8	Chicken	320.0	6.7	10.3	28.0	A	A	
	Wheat flour	35.0	0.0	0.0	29.6	•	•	A		Mas (black gram)	115.0	0.0	-8.0	-8.0	•	•	
_	Soybean oil	155.0	-1.9	19.2	9.4	•	A	•		Musuro	120.0	0.0	0.0	50.0	•	•	
Biratnagar										Potato	50.0	0.0	66.7	25.0	•	A	
	Chicken	280.0	-6.7	0.0	12.0					Coarse rice	36.0	0.0	2.9	2.9	•		
	Mustard oil Mas (black	190.0	0.0	-5.0	8.6					Wheat flour	40.0	0.0	-20.0	0.0		_	
	gram)	115.0	0.0	4.5	27.8	•	>	A	Sanfebagar	Chicken	350.0	0.0	9.4	0.0			
	Musuro	120.0	4.3	20.0	54.5		A	A		Mustard oil	180.0	0.0	0.0	0.0			
	Potato	30.0	-14.3	66.7	18.4			_	Sar	Mas (black							
	Coarse rice Wheat flour	36.0 33.0	2.9 3.1	0.0 -13.2	5.9 17.9	>		A		gram)	120.0	0.0	0.0	-7.7			
	wheat nour						•	•		Musuro	120.0	0.0	4.3	0.0			
	Soybean oil	158.0	-1.3	-2.5	5.3					Potato	45.0	-10.0	-10.0	0.0			_
Ē,	Chicken	260.0	-13.3	-13.3	0.0	•	•			Coarse rice	60.0	0.0	20.0	33.3	•	A	
Birgunj	Mustard oil	180.0	-1.1	0.0	0.0		•			Wheat flour	60.0	0.0	-14.3	0.0		•	
	Mas (black gram)	102.0	2.0	-1.0	10.9	•	>	•	<u>B</u>	Soybean oil	180.0	12.5	0.0	0.0	A		
	Musuro	110.0	-4.3	6.8	19.6	•	•	A	n T	Chicken	400.0	25.0	5.3	-	A		-
Nepalgunj	Potato	22.0	10.0	57.1	-21.4	A	A	V		Mas (black gram)	140.0	7.7	40.0	40.0	A	A	
										Musuro	140.0	0.0	40.0	40.0	•	A	
	Coarse rice	36.0	-2.7	0.0	28.6					Potato	30.0	0.0	0.0	-25.0	•	•	
	Wheat flour	35.0	0.0	-7.9	25.0		•	A		Coarse rice	42.0	5.0	20.0	-6.7	•	A	
	Soybean oil	135.0	0.0	-3.6	-3.6	•	•	•		Wheat flour	44.0	7.3	-12.0	10.0	A	•	
	Chicken	240.0	-20.0	-11.4	-14.3	•	•	•	<u>ra</u>	Beans	120.0	0.0	0.0	0.0	•	•	
	Mustard oil	200.0	0.0	-4.8	11.1	•	•	•	Bajura	Mas (black	105.0	10.5	10 F	10.5			
	Mas (black gram)	120.0	-4.0	-7.7	46.9			•		gram) Musuro	135.0 120.0	12.5 0.0	12.5 0.0	12.5 0.0	A	A	
	- '	105.0	0.0	1.9	40.9			_		Potato - red	25.0	-16.7	-16.7	0.0	•	•	
	Musuro							-	Mari	ntain markets v				0.0	•	•	
	Potato Coarse rice	25.0 40.0	25.0 0.0	56.3 0.0	-16.7 42.9	<u> </u>	<u> </u>		IVIOU								_
								_		Coarse rice*	42.0	0.0	0.0	5.0		•	
	Wheat flour	33.0 133.0	0.0	0.0	22.2					Wheat flour Soybean oil	200.0 300.0	0.0 0.0	25.0 0.0	-13.0 7.1		•	
	Soybean oil Chicken	300.0	0.8 0.0	-1.5 0.0	10.8 20.0				Humla	Beans	130.0	-56.7	0.0	18.2	▼	>	
Dhangadhi	Mustard oil	170.0	0.0	1.8	0.0	•	•	-	Ŧ	Mas (black gram)	150.0	0.0	-	-28.6	•	-	
	Mas (black	134.0	0.0	-4.3	7.2					Musuro	-	-	-	-5.5	-	-	
	gram) Musuro	134.0	0.0	-4.3 4.8	7.2 37.5			•		Potato	100.0	66.7	66.7	42.9	A	A	_
	Potato	39.0	0.0	95.0	-2.5		<u> </u>	•		Coarse rice	130.0	8.3	8.3	30.0	A	•	
D	incress									Wheat flour	130.0	8.3	8.3	-7.1	A		
	e increase a mal price fl			ice nuct	uation				Dolpa	Soybean oil Beans	240.0	4.3	4.3	14.3	_	_	
	e decrease			rice fluct	tuation				Δ	Mas (black				05.7		_	
fluc	tuation is consi	idered norr	mal if the p	orice chang	je is withi		for 1 moi	nth,		gram) Musuro	135.0 260.0	-41.3 4.0	-41.3 4.0	-35.7 23.8	V	V	
ıthin	10% for 3 mor	nths or wit	nın 15% fo	or one year						Pototo	200.0	4.0	4.0	20.0			

Market Watch is produced by WFP Nepal as part of the Nepal Food Security Monitoring System (NeKSAP) in collaboration with the Agri-business Promotion and Marketing Development Directorate, Federation of Nepalese Chambers of Commerce and Industries (FNCCI) and Consumer's Interest Protection Forum. All information product produced by the NeKSAP are available on http://www.sites.google.com/site/nefoodsec. For more information please contact the ox 107, Tel 5260607 ext 2420-5 and 2441.



st This is the price of NFC subsidized rice, as there is virtually no other stock.

Potato

35.0

0.0

-30.0